











Swa









# DESIGNED FOR TOUGH CONDITIONS, BUT PERFECT FOR YOUR SUPERMARKET SHOPS, THE VITARA COMBINES PRACTICALITY, STYLE AND CAPABILITY FOR A SMOOTH RIDE.

The Vitara has all the strong SUV styling you want and the practicalities you need for a comfortable and relaxing drive.


Inside, there's plenty of room for shopping bags, suitcases, and all of life's don't-leave-home-without-its. But on the outside, it's more compact than your average SUV and with a lighter body, it's easy to drive around town. All this makes it a powerful contender if you want a car for a weekend getaway or even for the school run. And you'll be turning heads with one of our stunning personalisation accessory packs.

Vitara has Hybrid technologies across the range, making every journey more efficient<sup>†</sup> - and more enjoyable.

It works hard, and plays harder.
Combined with our ALLGRIP
4-wheel Drive technology\*, you've got yourself a car that's ready for any drive. And as you open the panoramic sunroof\*, your passengers will be catching epic views as you cruise.

If balancing work and play is your superpower, this is the car for you.

# HELLO,



AT SUZUKI, WE'RE ALWAYS INNOVATING. WE'RE ALWAYS LOOKING FOR WAYS TO MAKE YOUR DRIVE ONE TO REMEMBER.

Vitara is available with either Mild or Full Hybrid technology. Our Mild Hybrid system provides battery assistance, meaning a small electric motor supports the petrol engine when it needs it most, such as during acceleration or going up a hill. The Full Hybrid powertrain provides dual power, switching between the petrol engine and electric motor or using a combination of both to drive the wheels. Whatever your choice, you'll get lower CO<sub>2</sub> emissions<sup>†</sup>, better fuel economy<sup>†</sup> and a brilliant driving experience.



## BREATHTAKING COOK

## AT SUZUKI, WE DON'T DO BORING. WE DO THRILLING.

We do exciting. We do cars that look as good as they drive. And as you can see, the Vitara really is a showstopper. With its strong SUV-style looks, the Vitara's got the edge to turn heads in the city and the capability to stand its ground on rugged landscapes.

Plus, you can customise your Vitara further with one of our premium accessory design packs\*. Will you go Urban, and add a few choice accents? Rugged, for a little more terrain appeal? Or will you go for another look? Whichever you choose, your new Vitara is all about you.

Go on, show off your style.











## TAKE IT ON WITH ALLGRIP

# WE WANT YOUR VITARA TO TAKE YOU WHEREVER YOU WANT TO GO.

That's why we've developed our unique ALLGRIP 4-wheel Drive system\*. This relatively lightweight system lets you truly take control of the road and has your back - no matter the driving conditions. Use 2-wheel Drive (2WD) during normal driving for maximum efficiency, or the 4-wheel Drive (4WD) system when you need to adapt to conditions such as rain, snow or rough terrain.

So the only limitation you have when you're driving the Vitara is your own imagination.



This prioritises front-wheel drive for optimum fuel efficiency in everyday conditions, switching to 4WD if wheelspin is detected.

Actively engages 4WD,
based on accelerator
inputs, to make driving
more responsive along
ed. country lanes.

Your answer to snow, ice, rain and mud - giving crucial traction and stability when the conditions demand it. This engages permanent
4WD to help you drive out
of deep snow or mud.

\*ALLGRIP 4-wheel Drive system is available as an option on selected model variants only.

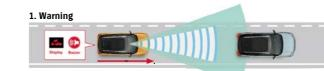
## WE WANT YOU TO FEEL COMFORTABLE, CONFIDENT AND, ABOVE ALL, SAFE BEHIND THE WHEEL. Which is why your Vitara comes equipped with a range Our ALLGRIP 4-wheel Drive system\*, coupled with a of safety technology, including systems for collision high ground clearance, gives you the tools to tackle mitigation (Dual Sensor Brake Support), and driver a variety of different conditions. So when it comes assistance (Traffic Sign Recognition, Lane Departure to keeping you safer on the road, the Vitara has Warning and Prevention). you covered. \*ALLGRIP 4-wheel Drive system is available on selected model variants only.

#### SUZUKI SAFETY SUPPORT\*

The Vitara features Suzuki's advanced forward detection system which uses the combination of a monocular camera and a laser attached to the windscreen. Combining a monocular camera, which excels at mid-to-long distance detection and recognition of such traffic elements as pedestrians and lane markers, and a laser sensor, which excels at short-distance and night-time detection, can achieve superb safety.

#### **DUAL SENSOR BRAKE SUPPORT\***

When moving, the Vitara uses two sensors – a monocular camera and a laser sensor – to determine if there is a risk of collision with a forward vehicle or pedestrian. Upon detecting a potential collision, the vehicle acts in one of the following three ways, depending on the situation.



Alerts the driver with an audio warning and visual warning

#### 2. Brake assist



Deploys brake assist to increase braking force if the risk of collision is high and the driver panic brakes

#### 3. Automatic brake



Applies strong automatic braking if the risk of collision increases even more

#### LANE DEPARTURE WARNING

At 37mph (UK) / 60km/h (ROI) or faster, the lane departure warning function is designed to predict the path of the vehicle and issue visual (display and indicator) and tactile (vibrating steering wheel) warnings to the driver.



#### LANE DEPARTURE PREVENTION

At speeds between (where permitted) 37mph and 100mph (UK) / 60 and 160km/h (ROI), the lane is recognised via a monocular camera incorporated into the windshield design. When interpreting that lane departure is likely to occur, without the driver using a turn signal, the car automatically assists the driver in returning the vehicle back into its lane by controlling the steering via the electric power steering system.

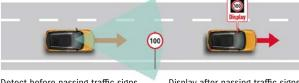
#### **WEAVING ALERT**

At 37mph (UK) / 60km/h (ROI) or faster, the weaving alert is designed to calculate the driving pattern and issue audio and visual warnings if the vehicle is 'straying' due to driver drowsiness, etc.



#### TRAFFIC SIGN RECOGNITION

This system uses the monocular camera to monitor the road for traffic signs. When it detects road signs such as speed limits or no passing zones. it displays the sign on the centre display to help remind the driver which road signs the car has passed. When multiple signs are detected, a maximum of three signs can be displayed at once.



Display after passing traffic signs

ESP® is a registered trademark of Daimler AG.

\*There is a limit to the ability of a monocular camera and laser sensor to detect obstacles, lanes and traffic signs. Please do not rely on this system alone to ensure safety. Always drive safely.

## IF YOU'RE INTO TECH AND SPEC, THEN YOU'RE GOING TO LOVE WHAT THE VITARA HAS TO OFFER.

ALLGRIP

It comes equipped with the latest technology to help make your journey more exciting, including a DAB digital radio, hands-free Bluetooth® connection and Adaptive Cruise Control as standard.

androidauto ©

ole on SZ5 models only.

Bluetooth® is a registered trademark owned by Bluetooth SIG, Inc. Apple, Apple CarPlay and iPhone are all trademarks of Apple Inc. Registered in the U.S. and other countries. Android and Android Auto are trademarks of Google LLC.

Plus, with voice-controlled audio, a rear view camera and navigation\*, Apple CarPlay® and Android Auto™, you'll feel more in control of the drive, every minute, every mile.





# ARE YOU SITTING COMFORTABLY?

IF YOU'RE LOOKING FOR COMFORT, PRACTICALITY AND SPACE, THE VITARA HAS PLENTY.

Whatever the weather, whatever the adventure, the Vitara lets you and your passengers ride in total comfort. There are lots of practical features to make the most of – from climate control air conditioning as standard and a panoramic sunroof\*, to leather and suede seats\*.

The Vitara is roomy too. It boasts an impressive 375 litres of boot space, so if you're looking to do the weekly shop or packing for a weekend adventure away, you can maximise the space for every journey. Its five spacious seats are matched with lots of legroom, and a high driving position gives you enhanced visibility behind the wheel, helping you feel confident on every journey.







## CHOOSE YOUR

VITARA

With its bold SUV design and rugged capabilities, the Suzuki Vitara has what it takes to turn heads in the city and stand its ground in rugged conditions. With three models in the range to choose from, here's your chance to find the right Vitara for you.





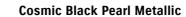


#### Or if you're after even more tech and spec, how about our SZ5:

- · 17" polished alloy wheels
- · Panoramic sunroof
- Suede seat fabric
- Keyless entry with start button
- Front & rear parking sensors
- Electric folding door mirrors with built-in indicator









Atlantis Turquoise Pearl Metallic



Silky Silver Metallic

#### Single tone colours



Silky Silver Metallic



allic Ga



**Galactic Grey Metallic** 



Cosmic Black Pearl Metallic



Atlantis Turquoise Pearl Metallic

#### **Dual-tone colours**



Solar Yellow Pearl Metallic with Cosmic Black Pearl Metallic roof



Ice Greyish Blue Metallic with Cosmic Black Pearl Metallic roof



Savannah Ivory Metallic with Cosmic Black Pearl Metallic roof



Atlantis Turquoise Pearl Metallic with Cosmic Black Pearl Metallic roof



Galactic Grey Metallic with Cosmic Black Pearl Metallic roof



Bright Red with Cosmic Black Pearl Metallic roof



# WHAT'S MOTABILITY?

The Motability Scheme enables people to get mobile by exchanging their mobility allowance to lease a new car.

Choose your favourite Suzuki Ignis, Swift\*, Vitara, S-Cross or Swace and lease it in exchange for your Government-paid mobility allowance. Many of our models start from Nil Advance Payment – which means you'll pay nothing upfront.

\*Excludes Swift Sport

## BUILD YOUR FLEET

Get the best driving experience for your business, with Suzuki.

Practical, stylish, safe and efficient. The award-winning Suzuki range meets all your needs.

Plus, with excellent reliability and a dedicated Business Partners team, we're always on your side to help your business deliver more.

Visit cars.suzuki.co.uk/business to find out how we can help.

### DRIVE AWAY WITH SUZUKI FINANCE



Once you've found the Suzuki for you, you may want to consider an ideal Suzuki Finance product to go with it.

#### What are the options?

- Personal Contract Purchase Great for those who want flexibility; Once you've agreed your deposit, repayment period and annual mileage, the dealer will work out the monthly repayment amount and optional final repayment amount. After you've made all the monthly repayments you will have 3 options: 1. Own the vehicle by paying the optional final repayment 2. Part exchange\*
   Return the vehicle (return conditions apply\*\*).
- 2. **Hire Purchase** If you want to own the vehicle at the end this could be the product for you. Once you've agreed your deposit and repayment period, the dealer will work out the monthly repayment amount. Once you have made all the monthly repayments including interest, you will become the owner of the vehicle.
- 3. **Personal Contract Hire** This is a fixed cost rental agreement with no ownership option at the end. Select your new Suzuki, agree the annual mileage and term of agreement and pay an initial rental in advance, followed by regular monthly rentals over the agreed term. When the agreement comes to an end the vehicle must be returned (return conditions apply\*\*).

| What's the difference?  | НР  | РСР   | PCH - Subject to Availability                                |  |
|---|---|---|--|--|
| Length of the agreement   | From 1-5 years                            | From 1-4 years  | From 2-5 years   |  |
| Deposit/Initial Rental Required   | <b>Yes</b><br>£0 deposit may be available | <b>Yes</b><br>£0 deposit may be available             | <b>Yes</b><br>Initial payment of between 1–12 months rentals |  |
| Fixed Monthly Repayments  | Yes                                       | Yes   | Yes  |  |
| Maximum Permitted age of car<br>at Agreement End  | Typically 14 Years                        | Typically 7 Years                                     | Typically 5 Years  |  |
| Ownership option at agreement end   | Yes                                       | <b>Yes</b><br>After optional final repayment is paid  | <b>No</b><br>Vehicle must be returned                        |  |
| Mileage and condition restrictions/charges<br>(if you exceed agreed mileage or the vehicle is not in good<br>condition upon return) | No  | <b>Yes</b><br>Charges apply if you return the vehicle | Yes  |  |
| Optional Final Repayment  | yment No Yes                              |   | No   |  |
| End of Contract Goods Return Option   | No  | <b>Yes</b><br>Return conditions apply                 | <b>Yes</b><br>Return is compulsory. Return conditions apply  |  |

CREDIT IS SUBJECT TO STATUS. THE VEHICLE IS AT RISK OF REPOSSESSION IF YOU DO NOT MAINTAIN CONTRACTUAL REPAYMENTS

#### What's next?

For more information or help finding the right product for you, pop into your local dealer or cars.suzuki.co.uk/Suzuki-finance

\*Part exchange subject to settlement of your existing finance agreement; new finance agreements are subject to status.\*\*To avoid incurring charges, the vehicle needs to be in good condition (fair wear and tear accepted) and within the permitted maximum mileage. The vehicle is at risk of repossession if you do not maintain contractual repayment. **Personal Contract Purchase and Hire Purchase:** Credit is available to UK residents aged 18 or over, subject to status. Suzuki Finance is a trading style of Suzuki Financial Services Limited, St William House, Tresillian Terrace, Cardiff, CF10 5BH. Finance is available for Republic of Ireland residents, subject to status, and will vary from the above. The credit provider is Bank of Ireland Finance, which is a registered trading name of Bank of Ireland. **Personal Contract Hire:** Contract Hire is subject to status, age 18 and over. You will not own the vehicle. Contract Hire provided by Suzuki Contract Hire, a trading style of Lex Autolease Limited, Heathside Park, Heathside Park Road, Stockport, SK3 ORB.

# SERVICE PROMISE

At Suzuki, we aim to give you the best possible service. Which is why we've created the Suzuki Service Promise.

We promise that every Suzuki customer will experience superior levels of care and leave impressed by the little extras we include as standard:

- Alternative transport options
- Simple and transparent pricing
- Only pre-approved work undertaken
- Suzuki-trained technicians
- Suzuki Genuine Parts

- Progress report during the day
- Wash and vacuum with pre-booked work
- Vehicle health check on every visit
- Accident Aftercare

#### WARRANTY

Every Suzuki Vitara comes with a comprehensive three-year or 60,000-mile (UK)/100,000 km (ROI) warranty (whichever comes first) and a 12-year anti-perforation warranty.

#### **ROADSIDE ASSISTANCE**

We're always around if you need roadside assistance. New cars come with Suzuki Assistance cover which includes 24-hour roadside assistance, home start and recovery through Republic of Ireland, UK and Europe. And if the car is older than 12 months, you'll receive a complimentary AA Assistance Lite policy when you bring your car in for a service or MOT to one of our authorised Suzuki dealers.

Terms apply, for more information visit cars.suzuki.co.uk/new-cars/insurance.





#### We're serious about our cars. And our customers.

With over a century of experience and innovation behind us, we care about keeping the good times and the good cars rolling.

Our philosophy has always been about the joy of driving, so we're dedicated to making cars that offer something for everyone and are, above all, fun to drive. Plus, your Suzuki experience doesn't stop when you buy the car. We'll continue to look after you long after you've driven off the forecourt.

Our Suzuki Service Promise guarantees that every Suzuki customer will receive superior levels of care when their car needs servicing, plus every new Suzuki comes with a 3-year or 60,000 miles (UK) / 100,000km (ROI) warranty, and Free Driveaway Insurance\*. Because when you're with us, we want you feeling looked after.

You've made it this far, so we're pretty sure you're itching to test drive one of our Vitara range models. Good news – it's really easy to set up. Just **find your local Dealer** on our website and book a test drive at your own convenience. But be warned, after five minutes behind the wheel of a Vitara, you might not want to give it back.

## OUR DEALER SERVICE

We put our customers at the heart of what we do. When it comes to customer service our dealers have a proven track record of performing highly in the bi-annual UKCSI rankings. They are always on hand to help you find your perfect Suzuki.

\*UK only. Terms and conditions apply, see cars.suzuki.co.uk/new-cars/insurance







| CATEGORY | DESCRIPTION   | SZ-T | SZ5                 |
|----------|---|------|---------------------|
|          | ALLGRIP 4-mode 4-wheel Drive system   |      | ALLGRIP models only |
|          | ABS with EBD and Brake Assist function  | •    | •                   |
|          | ESP® (Electronic Stability Program)*  | •    | •                   |
|          | Hill hold control   | •    | •                   |
|          | Driver & front passenger airbags  | •    | •                   |
|          | Front passenger airbag deactivation system  | •    | •                   |
|          | Side airbags (incorporated into front seats)  | •    | •                   |
| Safety   | Curtain Airbags   | •    | •                   |
|          | Driver knee airbag  | •    | •                   |
|          | Front: 3-point ELR seatbelts with pretensioner, force limiter and shoulder height adjuster            | •    | •                   |
|          | Rear: 3-point ELR seatbelts with pretensioner and force limiter (side), 3-point ELR seatbelt (centre) | •    | •                   |
|          | ISOFIX child seat anchorages x 2  | •    | •                   |
|          | Child seat tether anchorages x 3  | •    | •                   |
|          | Childproof rear door locks  | •    | •                   |
|          | Side impact protection beams  | •    | •                   |
|          | Tyre pressure monitoring system   | •    | •                   |

<sup>\*</sup>ESP® is a registered trademark of Daimler AG.

| CATEGORY | DESCRIPTION                    | SZ-T | SZ5                 |  |
|----------|--------------------------------|------|---------------------|--|
|          | High mounted stop lamp         | •    | •                   |  |
|          | Emergency Stop Signal          |      |                     |  |
|          | Dual Sensor Brake Support      | •    | •                   |  |
|          | Lane Departure Warning         | •    | •                   |  |
|          | Lane Departure Prevention      | •    | •                   |  |
| Safety   | Vehicle sway warning           | •    | •                   |  |
|          | Hill Descent Control           |      | ALLGRIP models only |  |
|          | Traffic Sign Recognition       | •    | •                   |  |
|          | Emergency flat tyre repair kit | •    | •                   |  |

|   | CATEGORY | DESCRIPTION                 | SZ-T | SZ5 |
|---|----------|-----------------------------|------|-----|
|   |          | Immobiliser                 | •    | •   |
|   |          | Security alarm              | •    | •   |
|   | Coourity | Remote central door locking | •    | •   |
| ı | Security | Deadlocks                   | •    | •   |
| ı |          | Freewheeling key cylinders  | •    | •   |
| ı |          | Locking wheel nuts          | •    | •   |
| L |          | Visible VIN                 | •    | •   |





| CATEGORY    | DESCRIPTION                            | SZ-T            | SZ5             |
|-------------|--|-----------------|-----------------|
|             | Rear view camera                       | •               | •               |
|             | Engine auto stop start system          | •               | •               |
|             | Keyless entry and start                | AGS models only | •               |
|             | Front & rear parking distance sensors  |                 | •               |
|             | Lights-on and key-in reminder          | •               | •               |
|             | Door ajar warning lamp                 | •               | •               |
|             | Engine oil change reminder             | •               | •               |
| Comfort &   | Front & rear seatbelt reminder         | •               | •               |
| Convenience | Low fuel warning lamp                  | •               | •               |
|             | Cruise control with speed limiter      | •               | •               |
|             | Adaptive Cruise Control                | •               | •               |
|             | 3-spoke leather covered steering wheel | •               | •               |
|             | Telescopic adjustable steering wheel   | •               | •               |
|             | Tilt-adjustable steering wheel         | •               | •               |
|             | Gear shift paddles                     | AGS models only | AGS models only |
|             | Tachometer                             | •               | •               |
|             | 4.2-inch colour LCD display            | •               | •               |
|             | Electric front windows                 | •               | •               |



| CATEGORY    | DESCRIPTION   | SZ-T | SZ5 |
|-------------|---|------|-----|
|             | Electric rear windows                                 | •    | •   |
|             | Front map light                                       | •    | •   |
|             | Glovebox light  | •    | •   |
|             | Centre cabin light                                    | •    | •   |
|             | Front footwell & centre lower console box lights      | •    | •   |
|             | Luggage area lamp                                     | •    | •   |
|             | Front sun visors with vanity mirrors & ticket holders | •    | •   |
| Comfort &   | Front vanity mirrors illumination                     | •    | •   |
| Convenience | Passenger's side assist grips                         | •    | •   |
|             | Rear assist grips x 2                                 | •    | •   |
|             | 12V accessory socket (luggage area)                   | •    | •   |
|             | 12V accessory socket (centre lower box)               | •    | •   |
|             | Front centre armrest                                  | •    | •   |
|             | Foot rest (driver's side)                             | •    | •   |
|             | Driver & front passenger seat height adjuster         | •    | •   |
|             | Fabric seat upholstery                                |      |     |
|             | Fabric seat upholstery with white stitches            | •    |     |
|             | Suede seat upholstery                                 |      | •   |

## EQUIPMENT

| CATEGORY             | DESCRIPTION   | SZ-T | SZ5 |
|----------------------|---|------|-----|
|                      | Double sliding panoramic sunroof  |      | •   |
|                      | Automatic air conditioning  | •    | •   |
|                      | Heater  | •    | •   |
|                      | Pollen filter   | •    | •   |
|                      | LED projector headlamps (low & high beam)                               | •    | •   |
|                      | Automatic Headlamp levelling  | •    | •   |
|                      | Daytime running lights - LED  | •    | •   |
|                      | Front fog lamps   | •    | •   |
|                      | Rear fog lamps  | •    | •   |
| Heating & Visibility | LED rear combination lamps  | •    | •   |
|                      | Automatic headlamps   | •    | •   |
|                      | Front wiper, 2 speeds (low, high) with adjustable intermittent + washer | •    | •   |
|                      | Rear wiper, 1 speed with intermittent + washer                          | •    | •   |
|                      | Automatic wiper   | •    | •   |
|                      | Rain sensing front wipers   | •    | •   |
|                      | Electrically adjustable door mirrors                                    | •    | •   |
|                      | Heated door mirrors   | •    | •   |
|                      | Electrically folding door mirrors with built-in turn signal lamp        |      | •   |
|                      | Rear window demister  | •    | •   |



|   | CATEGORY | DESCRIPTION                                     | SZ-T | SZ5 |
|---|----------|---|------|-----|
| Г |          | 2 x cup holders (front)                         | •    | •   |
|   |          | 2 x front door and 2 x rear door bottle holders | •    | •   |
|   | Storage  | Rear seat with 60:40 split folding              | •    | •   |
|   |          | Luggage area cover                              | •    | •   |
|   |          | Removable double luggage room floor             | •    | •   |

| CATEGORY                         | DESCRIPTION   | SZ-T | SZ5 |
|----------------------------------|---|------|-----|
|                                  | DAB digital radio                                     | •    | •   |
|                                  | Bluetooth integrated into audio unit                  | •    | •   |
|                                  | USB connector   | •    | •   |
| Entertainment &<br>Communication | Navigation system                                     | •    | •   |
| Communication                    | Smartphone link with Android Auto™ and Apple CarPlay® | •    | •   |
|                                  | 4 x speakers  | •    | •   |
|                                  | 2 x tweeters  |      | •   |
|                                  | Steering wheel mounted audio controls                 | •    | •   |

Apple, Apple CarPlay and iPhone are all trademarks of Apple Inc. Registered in the U.S. and other countries. Android and Android Auto are trademarks of Google LLC.

## EQUIPMENT

| CATEGORY | DESCRIPTION                            | SZ-T | SZ5 |
|----------|--|------|-----|
|          | 17" alloy wheels (painted finish)      | •    |     |
|          | 17" alloy wheels (polished finish)     |      | •   |
|          | Coloured instrument panel ornament     | •    |     |
|          | Film instrument panel ornament         |      | •   |
|          | Silver centre console ornament         | •    | •   |
|          | Chrome dashboard trim rings            | •    | •   |
|          | Shift knob, black with silver accent   | •    | •   |
|          | Chrome hand brake release button       | •    | •   |
|          | Body colour exterior door handles      | •    | •   |
| Ctuling  | Body colour exterior door mirrors      | •    | •   |
| Styling  | Green tinted windows                   | •    | •   |
|          | Fabric door trim insert, front         | •    |     |
|          | Suede door trim insert, front          |      | •   |
|          | Silver door trim ornament              | •    | •   |
|          | Chrome interior door handles           | •    | •   |
|          | Rear Privacy Glass                     | •    | •   |
|          | Front grille - chrome                  | •    | •   |
|          | Chrome lower front bumper trim         | •    | •   |
|          | Wheel arch extensions with side skirts | •    | •   |
|          | Roof rails                             | •    | •   |



## TECHNICAL SPECIFICATIONS

|              | MODEL                   |               | 1.4 BOOSTERJET<br>MILD HYBRID | 1.4 BOOSTERJET MILD<br>HYBRID ALLGRIP | 1.5 FULL HYBRID      | 1.5 FULL HYBRID<br>ALLGRIP |  |
|--------------|-------------------------|---------------|-------------------------------|---------------------------------------|----------------------|----------------------------|--|
| Туре         |                         |               | K14D BO                       | OSTERJET                              | K1                   | 5C                         |  |
|              | Number of cylinders     |               |                               | 4                                     | ı                    | 4                          |  |
|              | Number of valves        |               | 1                             | 1.6                                   | 1                    | 6                          |  |
| Engino       | Piston displacement     | cm³           | 1,3                           | 373                                   | 1,4                  | ı62                        |  |
| Engine       | Maximum output          | PS (kW)/rpm   | 129 (95                       | ) / 5,500                             | 115 (85              | ) / 6,000                  |  |
|              | Maximum torque          | Nm (lbft)/rpm | 235 (173) /                   | 2,000-3,000                           | 138 (103             | 1) / 4,400                 |  |
|              | Fuel distribution       |               | Direct i                      | njection                              | Multipoin            | t injection                |  |
|              | EU emission standard    |               | Eur                           | o 6d                                  | Euro 6d              |                            |  |
|              | Туре                    |               | WA06B                         |                                       | MGU                  |                            |  |
| Electric     | System                  |               | Synchronous motor             |                                       | Motor generator Unit |                            |  |
| Motor        | Maximum output kW / rpm |               | 10 / 3,000                    |                                       | 24.6                 |                            |  |
|              | Maximum torque          | Nm / rpm      | 53 /                          | 500                                   | 6                    | 60                         |  |
|              | AVAILABLE GRADES        |               | SZ-T, SZ5                     | SZ5                                   | SZ-T, SZ5            | SZ5                        |  |
|              | Туре                    |               | 6-speed manual                | 6-speed<br>manual 4x4                 | 6-speed AGS          | 6-speed AGS 4x4            |  |
|              |                         | 1st           | 3.615                         | 3.615                                 | 3.8                  | 346                        |  |
|              |                         | 2nd           | 1.955                         | 1.955                                 | 2.238                |                            |  |
| Transmission |                         | 3rd           | 1.207                         | 1.207                                 | 1.                   | 54                         |  |
|              | Gear ratio              | 4th           | 0.886                         | 0.886                                 | 1.                   | 17                         |  |
|              |                         | 5th           | 0.738                         | 0.738                                 | 0.868                |                            |  |
|              |                         | 6th           | 0.644                         | 0.644                                 | 0.                   | 66                         |  |
|              |                         | Reverse       | 3.481                         | 3.481                                 | 3.7                  | 769                        |  |
|              | Final gear ratio        |               | 4.059                         | 4.059                                 | 4.6                  | 688                        |  |

|                         | MODEL                                   |               | 1.4 BOOSTERJET<br>MILD HYBRID | 1.4 BOOSTERJET MILD<br>HYBRID ALLGRIP | 1.5 FULL HYBRID       | 1.5 FULL HYBRID<br>ALLGRIP |                 |
|-------------------------|---|---------------|-------------------------------|---------------------------------------|-----------------------|----------------------------|-----------------|
|                         | Tyres                                   |               |                               | 215/5                                 | 215/55 R17            |                            | 5 R17           |
|                         | Overall length                          |               | mm                            | 4,2                                   | 175                   | 4,1                        | 175             |
|                         | Overall width                           |               | mm                            | 1,7                                   | 775                   | 1,7                        | 775             |
|                         | Overall height                          |               | mm                            | 1,6                                   | 510                   | 1,6                        | 510             |
|                         | Wheelbase                               |               | mm                            | 2,!                                   | 500                   | 2,5                        | 500             |
|                         | Minimum turning                         | circle        | m                             | 10                                    | 0.4                   | 10                         | ).4             |
|                         | Ground clearance                        |               | mm                            | 1                                     | 85                    | 1                          | 75              |
| Walaka O                | Seating capacity                        |               | Persons                       |                                       | 5                     | !                          | 5               |
| Weights &<br>Dimensions | Luggage capacity (seatback folded,      |               | Litres                        | 6                                     | 42                    | 6                          | 42              |
|                         | Luggage capacity (seatback raised, VDA) |               | Litres                        | 362                                   |                       | 289                        |                 |
|                         | AVAILABLE GRADES                        |               |                               | SZ-T, SZ5                             | SZ5                   | SZ-T, SZ5                  | SZ5             |
|                         | Туре                                    |               | Туре                          | 6-speed manual                        | 6-speed<br>manual 4x4 | 6-speed AGS                | 6-speed AGS 4x4 |
|                         | Kerb weight inc full options            |               | kg                            | 1,205                                 | 1,275                 | 1,268                      | 1,315           |
|                         | Gross vehicle weight                    |               | kg                            | 1,770                                 | 1,770                 | 1,725                      | 1,780           |
|                         | Max towing weight (braked)              |               | kg                            | 1,500                                 |                       | 1,200                      |                 |
|                         | Max towing weigh                        | t (un-braked) | kg                            | 6                                     | 00                    | 4                          | 00              |
|                         | Maximum speed                           |               | mph / km/h                    | 118                                   | / 190                 | 111 / 180                  |                 |
|                         | 0-62 mph / 0-100                        | km/h          | seconds                       | 9.5                                   | 10.2                  | 12.7                       | 13.5            |
|                         | Fuel tank capacity                      | 1             | litres                        | L                                     | <b>.</b> 7            | 47                         |                 |
|                         | CO <sub>2</sub> emissions               | (WLTP)        | g/km                          | 121                                   | 132                   | 121                        | 132             |
| Performance             |   | Low           | mpg<br>(l/100km)              | 47.3 (6.0)                            | 43.2 (6.6)            | 60.3 (4.7)                 | 47.9 (5.9)      |
| & Economy               | Fuel                                    | Medium        | mpg<br>(l/100km)              | 59.2 (4.8)                            | 52.8 (5.4)            | 59.7 (4.8)                 | 52.2 (5.5)      |
|                         | Fuel<br>consumption<br>(WLTP)           | High          | mpg<br>(l/100km)              | 60.7 (4.7)                            | 55.0 (5.2)            | 59.2 (4.8)                 | 57.0 (5.0)      |
|                         | (3.2)                                   | Extra High    | mpg<br>(l/100km)              | 46.5 (6.1)                            | 43.6 (6.5)            | 44.1 (6.5)                 | 41.5 (6.9)      |
|                         |   | Combined      | mpg<br>(l/100km)              | 52.7 (5.4)                            | 48.3 (5.9)            | 53.0 (5.4)                 | 48.4 (5.9)      |



For more information or to book a test drive, visit: cars.suzuki.co.uk/vitara

Fuel economy and CO<sub>2</sub> results for the Suzuki Vitara range. Mpg (I/100km) (combined): 45.4 (6.3) to 52.7 (5.4). CO<sub>2</sub> emissions: 140 to 121 g/km. Figures shown are for comparability purposes; only compare fuel consumption and CO<sub>2</sub> figures with other cars tested to the same technical procedures. These figures may not reflect real life driving results, which will depend upon a number of factors including the accessories fitted (post-registration), variations in weather, driving styles and vehicle load. Specifications and equipment vary depending on engine, transmission and model grade. Please contact your local Suzuki Dealer for full details. All details correct at time of publication – November 2022. Vehicles shown throughout this brochure are for illustration only and may feature non-UK/ROI equipment. Suzuki GB PLC, Steinbeck Crescent, Snelshall West, Milton Keynes, Bucks MK4 4AE. Suzuki Customer Services 08085 011959 (UK) or 01 619 3671 (ROI). Calls may be recorded or monitored.