

S-CROSS









Front and Rear LED Lamps

The sharp and sleek headlamps and rear combination lights each feature three LED position beams which give a dynamic impression.



Roof Rails

The silver anodised aluminium roof rails and integrated rear spoiler provide a sharp aesthetic and aerodynamic smoothness.



Stylised Front Grille

The impressive Piano Black raised front grille adds instant presence as soon as you see S-Cross coming. This bold yet refined grille suggests a high centre of gravity to boost the muscular SUV design.





The large, angular front and rear wheel arches add character to the exterior styling and contrast the smooth flowing body lines. Front face and rear bumper trims add further to the confident SUV appearance.













Room To Play

When you step inside S-Cross, the first thing you'll notice is the space. There's plenty of it. It's spacious, comfortable and versatile, to suit

everyone's needs.



Spacious Cabin

Ample room in both the front and rear seating areas make for a relaxing and enjoyable driving experience.



Flexible Luggage Space

The 60:40-split rear seatback and multi-position luggage area board adds maximum versatility so you can pack anything and everything for your next journey.



Panoramic Sunroof*

Bring more of the outside in with a panoramic sunroof* that boasts an extra-large opening, with double sliding panels.



Adjustable Rear Seatback

A fully adjustable rear seatback lets rear passengers adjust their seating angle to their preference. Or, can be folded down entirely to increase cargo space.

*Available on Ultra models only.






ALLGRIP SELECT

Control The Conditions

ALLGRIP Select uses 2WD in normal conditions to maximise efficiency, only switching to 4WD when it's needed for traction. For more challenging drives, four easily selectable modes let you choose the 4WD setting that best match the driving conditions. Make your selection and drive away with confidence and control.





Prioritises fuel economy by only switching to 4WD when wheel slippage is detected.



Improves cornering performance by distributing optimised torque to the rear wheels based on throttle position and engine response.



Provides excellent stability and enhanced traction, especially during acceleration, on snow, unpaved or other slippery surfaces.



Delivers maximum torque to the rear wheels when needed to help keep you moving in the toughest terrain.







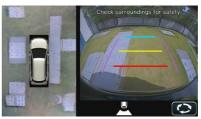


360 View Camera*

The 360-degree view provides added safety and convenience. It uses four cameras which are linked to the central display to provide a clear all round view to the driver. Functions include a 3D opening view which enables the driver to check surroundings before moving off and a birds-eye view which supports safe and easy parking.

*Available on Ultra models only. The 360-view camera is not a replacement for safe driving. Please do not rely on this system alone. Always drive safely.



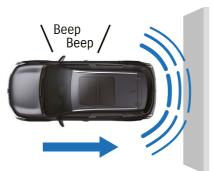


3D view

Top view

Front and Rear Parking Sensors

For safer parking, ultrasonic sensors in the front and rear bumpers detect obstacles and warn the driver with sounds and graphics on the multi-information display.





Dual-zone Automatic Air Conditioner

Thanks to dual-zone AC, you can keep everyone happy, by personalising temperature control to match the individual preferences of driver and front passenger.



Heated Seats

Heated front seats come as standard, with individual settings for passenger and driver, so everyone can ride comfortably.







Dual Sensor Brake Support (DSBS)

When in forward motion, the monocular camera and the laser sensor determine if there is a risk of collision with a vehicle or pedestrian. Upon detecting a potential collision, DSBS delivers a warning or implements automatic braking, depending on the situation.



Lane Departure Warning & Prevention

When driving at speeds of approximately 37mph or faster and the vehicle departs the lane without the driver using a turn signal, the system vibrates the steering wheel and lights a warning indicator in the instrument cluster. As an additional feature, the driver will also notice an automatic input from the steering wheel at this time to ensure the car remains in its correct direction of travel.



Weaving Alert

At speeds of approximately 37mph or faster, the weaving alert function calculates the driving pattern and issues audio and visual warnings if the vehicle is straying due to driver drowsiness, or other reasons.



Traffic Sign Recognition

This system utilises the monocular camera to detect traffic signs, such as speed limits, and displays the sign on the multi-information display to remind the driver. Up to three traffic signs can be displayed



Hill Hold Control

The hill-hold control function makes hill-starts easy by preventing the vehicle from rolling backward when the driver moves his or her foot from the brake pedal to the accelerator pedal.

Adaptive Cruise Control

When there is a vehicle in front, the adaptive cruise control system uses millimetre-wave radar to gauge the distance to it and automatically maintains vehicle-to-vehicle distance in line with the setting selected out of three possible options. When there is no vehicle in front, the system maintains the speed from 25mph to 100mph (where permitted) as input by the



48V Mild Hybrid System

The S-Cross features a 48V mild hybrid system - it's compact, lightweight and self-charging so there's no change to driving style or performance. It uses regenerated energy from deceleration to minimise fuel consumption and enhance driving performance. In normal driving conditions, the system lowers fuel consumption by reducing engine torque and compensating with the electric motor. When you're in need of quick acceleration, torque-fill control and torque boost increase throttle response, smoothness and acceleration. The electric motor idles the engine during deceleration to further enhance fuel efficiency.







Display audio

S-Cross display audio features the latest in digital convenience, including voice recognition, hands-free Bluetooth® calling and smartphone connectivity via Apple CarPlay® & Android Auto™ as standard. It also displays fuel economy, driving range, hybrid energy flow, warnings, and views from the 360 degree* and rear-view camera. Additionally, a 9-inch HD infotainment display* and on-board navigation system* that supports voice recognition keeps you connected at all times.

*Available on Ultra models only.



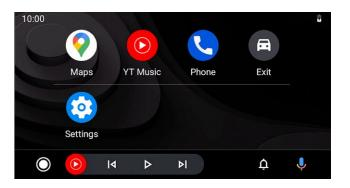
9-inch display audio on Ultra models



7-inch display audio as standard



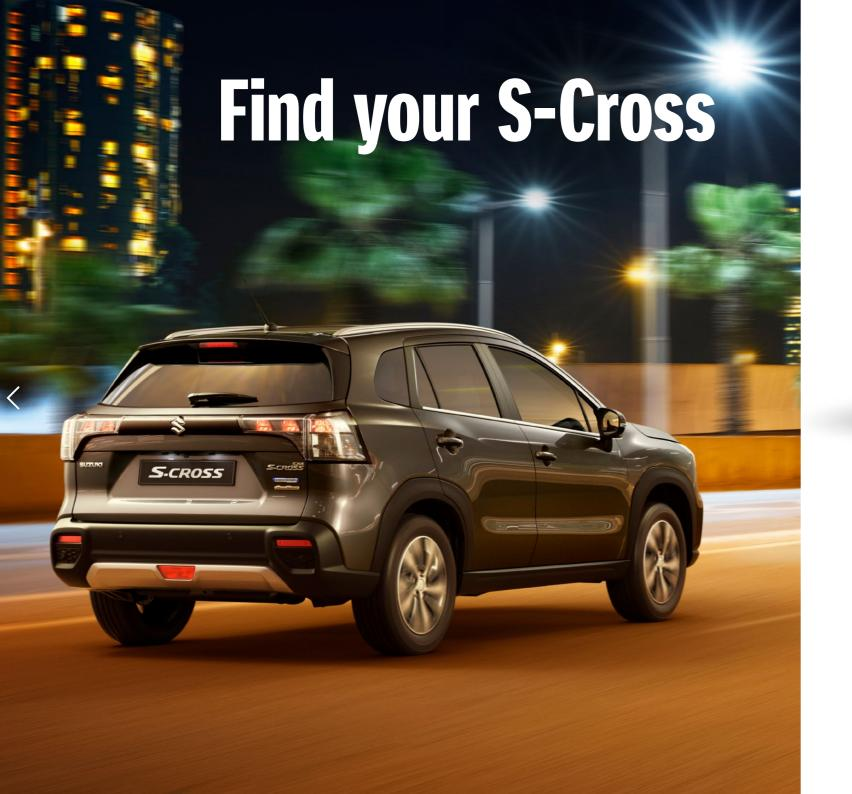
















MOTION

With rugged looks and high quality styling, the confident Motion comes equipped and ready for true SUV driving. Key features include:

- · 17-inch alloy wheels (painted finish)
- · Front & rear under body trims
- · Aluminium roof rails
- · LED headlights (low and high beam)
- · LED daytime running lights

- Auto headlights & wipers
- · Dual Sensor Brake Support
- Lane Departure Warning
- Lane Departure Prevention
- Weaving Alert

- · Traffic Sign Recognition
- - Keyless entry and start
 - Front & rear parking sensors
 - Rear parking camera
 - 7-inch infotainment display
 - · Smartphone link with Android Auto™ and Apple CarPlay®

- Dual-zone automatic air conditioning
- · Heated driver's and front passenger's seats
 - · Electrically folding door mirrors
 - Door mirror with indicator
 - · 2-position reclining rear seat

ULTRA

With enhanced features across the board, the Ultra also offers the following for the ultimate SUV experience:

- · 17-inch alloy wheels (polished finish)
- · 360 view camera
- · Leather seat upholstery
- · Double sliding panoramic sunroof

- 9-inch infotainment display
- Navigation system
- · Front centre speaker











White

Silky Silver Metallic





Sphere Blue Pearl Metallic

Energetic Red Pearl Metallic







Cosmic Black Pearl Metallic



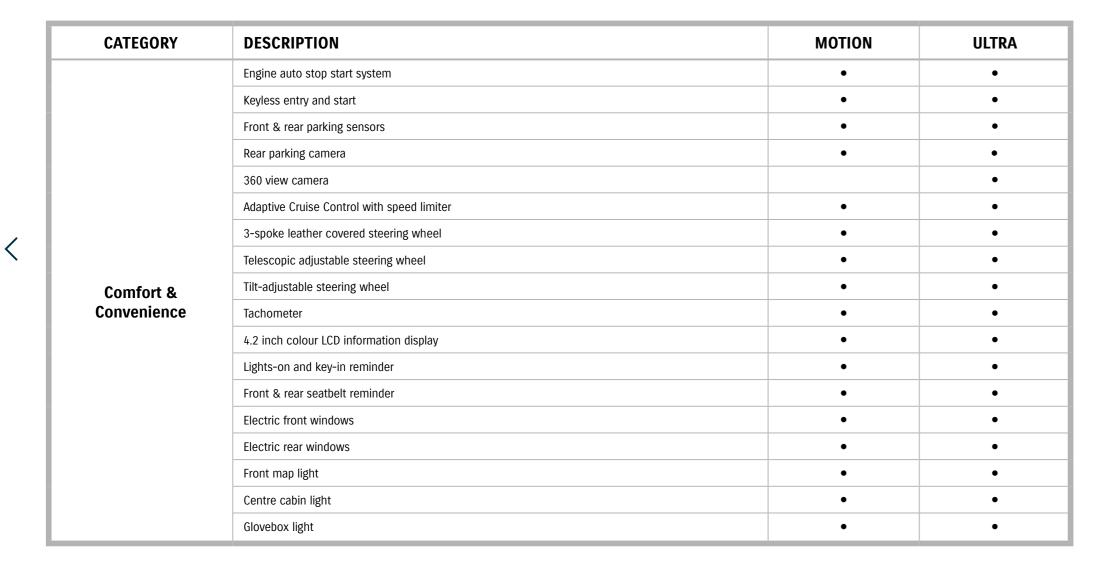


| CATEGORY | DESCRIPTION | MOTION | ULTRA |
|----------|--|--------|-------|
| | ALLGRIP Select 4-mode 4-wheel Drive system | | • |
| | ABS with EBD and Brake Assist function | • | • |
| | ESP® (Electronic Stability Program)* | • | • |
| | Hill hold control | • | • |
| | Driver & front passenger airbags | • | • |
| | Front passenger airbag deactivation system | • | • |
| | Side airbags (incorporated into front seats) | • | • |
| | Curtain airbags | • | • |
| | Driver knee airbag | • | • |
| Safety | Front 3-point ELR seatbelts with pretensioner, force limiter | • | • |
| | 3 x Rear 3-point ELR seatbelts | • | • |
| | 2 x ISOFIX child seat anchorages | • | • |
| | 3 x Child seat tether anchorages | • | • |
| | Childproof rear door locks | • | • |
| | Side impact protection beams | • | • |
| | Tyre pressure monitoring system | • | • |
| | Dual Sensor Brake Support | • | • |

| CATEGORY | DESCRIPTION | MOTION | ULTRA |
|----------|--------------------------------|--------|-------|
| | Lane Departure Warning | • | • |
| | Lane Departure Prevention | • | • |
| | Weaving Alert | • | • |
| Safety | Traffic Sign Recognition | • | • |
| | eCall | • | • |
| | Emergency stop signal | • | • |
| | Emergency flat tyre repair kit | • | • |
| | Immobiliser | • | • |
| | Security alarm | • | • |
| | Remote central door locking | • | • |
| Security | Deadlocks | • | • |
| | Freewheeling key cylinders | • | • |
| | Locking wheel nuts | • | • |
| | Visible VIN | • | • |

*ESP® is a registered trademark of Daimler AG. 12





| FIND A DEALER |
|------------------|
|------------------|





| CATEGORY | DESCRIPTION | MOTION | ULTRA |
|-------------|---|--------|-------|
| | Centre lower console box light | • | • |
| | Front footwell lights | • | • |
| | Luggage area lamp | • | • |
| | Front sun visors with vanity mirrors & ticket holders | • | • |
| | Front vanity mirrors illumination | • | • |
| Comfort & | Passenger's side assist grips | • | • |
| | 2 x Rear assist grips | • | • |
| | Foot rest (driver's side) | • | • |
| Convenience | 12V accessory socket (centre lower box) | • | • |
| | 12V accessory socket (luggage area) | • | • |
| | Front centre armrest | • | • |
| | Rear centre armrest | • | • |
| | Driver seat height adjuster | • | • |
| | 2-position reclining rear seat | • | • |
| | Fabric seat upholstery | • | |
| | Leather seat upholstery | | • |







EQUIPMENT

| CATEGORY | DESCRIPTION | MOTION | ULTRA |
|-------------------------|---|--------|-------|
| | Double sliding panoramic sunroof | | • |
| | Dual-zone automatic air conditioning | • | • |
| | Heater | • | • |
| | Pollen filter | • | • |
| | Heated driver's and front passenger's seats | • | • |
| | LED headlamps (low and high beam) | • | • |
| | Automatic headlamp levelling | • | • |
| | Daytime running lights - LED | • | • |
| | Front fog lamps | • | • |
| Heating & Visibility | Rear fog lamps | • | • |
| Visibility | LED rear combination lamps | • | • |
| | Manual day/night rear view mirror | • | • |
| | Automatic headlamps | • | • |
| | Front wiper, 2 speeds (low, high) with adjustable intermittent + washer | • | • |
| | Rear wiper, 1 speed with intermittent + washer | • | • |
| | Automatic wiper | • | • |
| | Electrically adjustable door mirrors | • | • |
| | Heated door mirrors | • | • |
| | Electrically folding door mirrors with built-in turn signal lamp | • | • |

| CATEGORY | DESCRIPTION | MOTION | ULTRA |
|----------|---|--------|-------|
| | 17" alloy wheels (painted finish) | • | |
| | 17" alloy wheels (polished finish) | | • |
| | Rear privacy glass | • | • |
| | Wheel arch extensions | • | • |
| | Front and rear under body trim - silver | • | • |
| | Roof rails - aluminium | • | • |
| | Chrome window sills | • | • |
| Styling | Body colour exterior door handles | • | • |
| | Body colour exterior door mirrors | • | • |
| | Fabric door trim insert, front | • | |
| | Synthetic leather door trim insert, front | | • |
| | Shift knob piano black with chrome accent | • | • |
| | Chrome interior door handles | • | • |
| | Silver A/C vent trims | • | • |
| | Piano black front grille | • | • |

EQUIPMENT

| CATEGORY | DESCRIPTION | MOTION | ULTRA |
|----------|---|--------|-------|
| | 4 x cup holders (2 x front, 2 x rear) | • | • |
| | 2 x front door and 2 x rear door bottle holders | • | • |
| | Centre console box | • | • |
| | Centre lower box | • | • |
| Storage | Passenger side seat back pocket | • | • |
| | Rear seat with 60:40 split folding | • | • |
| | Luggage area cover | • | • |
| | Removable double luggage room floor | • | • |
| | Luggage area shopping bag hook, 2 x net hook | • | • |









| CATEGORY | DESCRIPTION | MOTION | ULTRA |
|-------------------------------|---|--------|-------|
| | 7-inch infotainment display | • | |
| | 9-inch infotainment display | | • |
| | DAB digital radio | • | • |
| | Bluetooth integrated into audio unit | • | • |
| | USB connector | • | • |
| Entertainment & Communication | Navigation system | | • |
| Communication | Smartphone link with Android Auto™ and Apple CarPlay® | • | • |
| | 4 x speakers | • | • |
| | 2 x tweeters | • | • |
| | Front centre speaker | | • |
| | Steering wheel mounted audio controls | • | • |

TECHNICAL SPECIFICATIONS

| | MODEL | | 1.4 BOOSTERJET MILD HYBRID | 1.4 BOOSTERJET MILD HYBRID ALLGRIP | |
|----------------------|---------------------|-----------------|----------------------------|------------------------------------|--|
| | AVAILABLE MODELS | | MOTION | ULTRA | |
| | Туре | | K14D BO | OSTERIET | |
| | Number of cylinders | | ı | 4 | |
| | Number of valves | | 1 | 6 | |
| Engino | Piston displacement | cm ³ | 1,3 | 73 | |
| Engine | Maximum output | PS (kW)/rpm | 129 (95 |) / 5,500 | |
| | Maximum torque | Nm (lbft)/rpm | 235 (173) / | 2,000-3,000 | |
| | Fuel distribution | | Direct I | njection | |
| EU emission standard | | Euro | Euro 6d | | |
| | Туре | | WA06B | | |
| Electric Motor | System | | Synchronous motor | | |
| Electric Motor | Maximum output | kW | 10 / 3,000 | | |
| | Maximum torque | Nm | 53 / | 53 / 500 | |
| | Туре | | 6-speed manual | 6-speed manual 4x4 | |
| | | 1st | 3.615 | 3.615 | |
| | | 2nd | 1.955 | 1.955 | |
| | | 3rd | 1.207 | 1.207 | |
| Transmission | Gear ratio | 4th | 0.886 | 0.886 | |
| | | 5th | 0.738 | 0.738 | |
| | | 6th | 0.644 | 0.644 | |
| | | Reverse | 3.481 | 3.481 | |
| | Final gear ratio | | 4.059 | 4.059 | |









| | MODEL | | | 1.4 BOOSTERJET MILD HYBRID | 1.4 BOOSTERJET MILD HYBRID ALLGRII | |
|--------------------------|--|------------|---------------|----------------------------|------------------------------------|--|
| | AVAILABLE MODELS | | | MOTION | ULTRA | |
| | Tyres | | | 215/55 R17 | 215/55 R17 | |
| | Overall length | | mm | 4,300 | 4,300 | |
| | Overall width | | mm | 1,785 | 1,785 | |
| | Overall height | | mm | 1,585 | 1,585 | |
| | Wheelbase | | mm | 2,600 | 2,600 | |
| | Minimum turning circl | e | m | 10.8 | 10.8 | |
| Weights & | Ground clearance | | mm | 175 | 175 | |
| Dimensions | Seating capacity | | Persons | 5 | 5 | |
| | Luggage capacity (seatback folded, VDA litres) | | 665 | 665 | | |
| | Luggage capacity (seatback raised, VDA litres) | | itres) | 430 | 430 | |
| | Kerb weight inc full options | | kg | 1,235 | 1,305 | |
| | Gross vehicle weight | | kg | 1,685 | 1,755 | |
| | Max towing weight (braked) | | kg | 1,500 | 1,500 | |
| | Max towing weight (un-braked) | | kg | 600 | 600 | |
| | Maximum speed | | mph / km/h | 121 / 195 | 121 / 195 | |
| | 0-62 mph / 0-100 km/h | | seconds | 9.5 | 10.2 | |
| | Fuel tank capacity | | litres | 47 | 47 | |
| _ | CO2 emissions | (WLTP) | g/km | 120 | 133 | |
| Performance & Economy | | Low | mpg (l/100km) | 47.3 (6.0) | 42.1 (6.7) | |
| & Economy | Fuel | Medium | mpg (l/100km) | 60.1 (4.7) | 52.3 (5.4) | |
| | consumption | High | mpg (l/100km) | 60.7 (4.7) | 54.3 (5.2) | |
| | (WLTP) | Extra High | mpg (l/100km) | 47.3 (6.0) | 43.4 (6.5) | |
| | | Combined | mpg (l/100km) | 53.2 (5.3) | 47.8 (5.9) | |



For more information or to book a test drive, visit: cars.suzuki.co.uk/new-cars/scross/

Fuel economy and CO2 results for the Suzuki S-Cross range. Mpg (I/100km) (combined): 47.8 (5.9) to 53.2 (5.3). CO2 emissions: 133 to 120 g/km. Figures shown are for comparability purposes; only compare fuel consumption and CO2 figures with other cars tested to the same technical procedures. These figures may not reflect real life driving results, which will depend upon a number of factors including the accessories fitted (post-registration), variations in weather, driving styles and vehicle load. Specifications and equipment vary depending on engine, transmission and model grade. Model availability varies by dealer. Please contact your local Suzuki Dealer for full details. All details correct at time of broadcast – November 2021. Vehicles shown throughout this brochure are for illustration only and may feature non-UK/ROI equipment. SuzukiGB PLC, Steinbeck Crescent, Snelshall West, Milton Keynes, Bucks MK4 4AE. Suzuki Customer Services 08085 011959 (UK) or 01 619 3671 (ROI). Calls may be recorded or monitored.